

Floor Plan

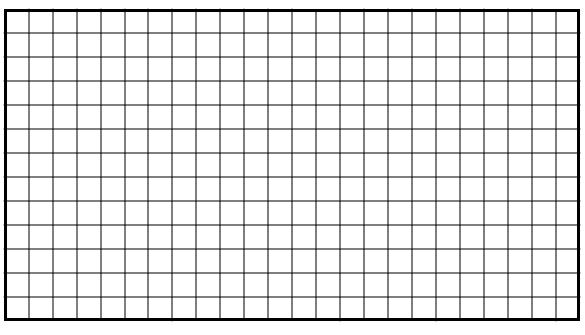
- 1. Sketch the floor plan of your home.
- 2. Identify two exit routes on each floor or from each room.
- 3. Identify the safe spots in each room (under sturdy tables, desks, or against inside walls).
- 4. Identify the danger spots in each room (windows, mirrors, hanging objects, fireplaces, tall furniture).
- 5. Identify the location of interior utility shut off valves, flashlights (and batteries), first aid kit, fire extinguishers, emergency food & water supplies.



Prepared by the Peninsulas Emergency Preparedness Committee of Washington 11/00 (www.pep-c.org)



First Floor



Second Floor